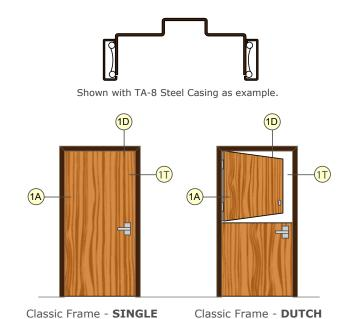
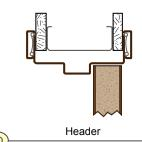


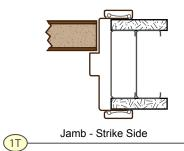
CLASSIC FRAME (S-Series & C-Series) - SINGLE /







Jamb Hinge Side (1A)



CLASSIC FRAME (S-Series & C-Series) - SINGLE / DLITCH

RELATED INFORMATION

MI SOUND

CLASSIC FRAME (S-Series & C-Series) - SINGLE / DUTCH RELATED INFORMATION			שאטטא (<i>וויי</i>
FRAME MATERIALS	DOOR SIZE AND WEIGHT	JAMB DEPTH RANGES	RATINGS
Pre-Finished Steel	Door Thickness: 1 3/8" or 1 3/4" Max. Door Weight: 500 Lbs. Max. Door Width: 4' - 0" Max. Door Height: 12' - 0" *	Standard Jamb Depths S-Series (20 gage): 2 1/4", 2 7/8", 3 1/2", 3 3/4", 4", 4 5/8", 4 7/8", 5" and 5 3/8" C-Series (18 gage): 2 1/4", 2 7/8", 3 1/2", 3 3/4", 4", 4 5/8", 4 7/8", 5", 5 3/8", 6 5/8", 6 7/8" and 7 1/4" Custom Jamb Depths C-Series (18 gage): 2 1/4" to 13" in 1/8" increments.	Not Avaliable
	1		

^{*} Height on custom Jamb Depths is limited to 10' - 1"

All widths and heights are inside dimensions - net door opening size.

CLASSIC FRAME (S-Series & C-Series) - SINGLE / DUTCH



JAMB DEPTH RANGE	20 minute* (C-Series only)	45, 90 minute (S & C-Series)
Min. Jamb Depth:	Max. Door Width:	Max. Door Width:
3 3/8"	4' - 0"	4' - 0"
Max. Jamb Depth:	Max. Door Height:	Max. Door Height:
13"	10' - 0"	9' - 0"

All dimensions shown are inside dimensions - net door opening size.

* Tested and approved for Neutral Pressure only - not Positive Pressure approved.

Distributors of Timely Frames may be approved to purchase labels and apply them to frames at their own facility. Intertek has set guidelines and a fee schedule for this program. Requirements and prices are available from Timely or Intertek.

- **GENERAL INFORMATION** 1. All openings approved for Positive and
- Neutral pressure unless otherwise noted.
- 2. All ratings apply to steel stud, wood stud, or masonry construction.
- 3. All ratings approved for category "A" and "B" doors with category "G" edge sealing.
- 4. Timely's fire rated Metal "U" Insert is recomended for masonry installations. If wood sub-frame is used in place of *Metal* "*U"* Insert, it will be necessary to use fire rated drywall on both sides of wood to maintain fire rating.
- 5. Wood or aluminum casing does not affect ratings on door frames.
- 6. Single frames must be prepared for strike.
- 7. Embossed WHI 90 min. label is available for Primer Galvanized Frames only.
- 8. Metal 90 min. label riveted to frame is available.